Kentucky High School Athletic Association

Memorandum

To:

Superintendent, Principal, and Athletic Director

From:

Brigid L. DeVries, Commissioner

Date:

July 9, 2002

Subject:

2001-2002 Annual Report Forms Submission

School:

Pulaski County High School

Enclosed please find a copy of Form T-65, <u>The 2001-2002 Annual Report Forms Checklist</u>. In addition, you may find an attachment with corrected copies of the forms submitted by your school personnel. Please review this information so the forms can be completed accurately in the future. Also, KHSAA Audit Staff may have requested a re-submission of some of the 2001-2002 Annual Report Forms or need additional information on your athletic programs. Please submit this information by the date requested if this is applicable. Copies and all KHSAA Title IX documents must be kept current and included in your permanent Title IX File at the school. All documents are subject to Open Records Requests.

Biziel Z. D. Vines

Should you need any further information, please do not hesitate to call anytime.



Memo

To:

KHSAA Member School Superintendents, Principals, and Athletic Directors

From: Brigid L. DeVries, Commissioner

Date:

July 9, 2002

Re:

2002 Title IX Forms Submission

Cabaal	Protection Community	Devienced by	Period 1 1 1 1 1 1 1 1 1
School	Pułaski County	Reviewed by	Fran Edwards
00,,00.	Fuldski County		

The following is a status report regarding the required 2001 - 2002 Title IX submission of forms due in to the KHSAA office by April 15, 2002. Appropriate audit personnel have reviewed these forms and the following is a summary of this review.

1. Checklist of Forms properly submitted in a satisfactory manner:

\boxtimes	GE 19 (Annual Verification)	X	T-35 (Budget Expenses)
\boxtimes	T-1 (Summary Program Chart 1)	X	T-36 (Budget Expenses)
×	T-2 (Summary Program Chart 2)	X	T-41 (Checklist – Overall Interscholastic Program)
X	T-3 (Summary Program Chart 3)	X	T-60 (Corrective Action Plan)
\boxtimes	T-4 (Summary Program Chart 4)	X	T-63 (Interscholastic Survey Results)

11. Status

A.	X	2001 – 2002 Forms are satisfactory and no further information or action is necessary at this time.
B.		Errors have been noted with respect to the following forms and corrected copies are being returned to you for placement in your Title IX file to ensure proper submission in the future.
C.		The following forms were omitted and must be submitted by school representatives.
D.	X	Other Recommendation and Comments:
		The report was prepared in a very professional manner. Thank-you.



2001-2002 KENTUCKY HIGH SCHOOL ATHLETIC ASSOCIATION ANNUAL VERIFICATION OF TITLE IX PROCEDURES

(To be submitted by April 15, 2002 along with other required forms)

The Pulaski County High School, Somerset, Kentucky

(Name of High School)

City)

certifies to the Kentucky High School Athletic Association that the following is an accurate and true representation of the facts surrounding compliance with Title 20, U.S.C. Titles 1681-1688, et. Seq. (also known as Title IX)

I certify the following provisions in accordance with records at the school contained in the permanent Title IX file, and to the best of my knowledge have completed the following tasks. (All boxes must be checked)

Established a gender equity committee at the high school. (list committee personnel and provide attachment if necessary)

Name

Address

Phone

Title

Gordon Bocock, 511 E. University Drive, Somerset, Kentucky 42503 – 606-679-5507
Pulaski County High School Athletic Director – Committee Chairman
Larry Chaney, 511 E. University Drive, Somerset, Kentucky 42503 – 606-679-1574
Pulaski County High School Principal – Committee Vice-Chairman
Larry Bryson, 318 West Dixie Highway, London, Kentucky 40741
Pulaski County School - School Board Attorney

Barry Daulton – 3404 Amber Court, Somerset, Kentucky 42503 – 606-679-7088
Pulaski County High School Site Base Council Representative
Brittany Eaton, 410 Pine Street, Somerset, Kentucky 42503 – 606-679-7196
Pulaski County High School Female Student Athlete Representative

Shelia Elmore, 511 E. University Drive, Somerset, Kentucky 42503 – 606-679-1574 Pulaski County High School Guidance Counselor

Dee Dee Faulkner, 570 Blaze Valley Road, Somerset, Kentucky 42501 – 606-679-5320 Pulaski County High School Parent Representative

Nancy New, 511 E. University Drive, Somerset, Kentucky 42503 – 606-679-1574 Pulaski County High School Faculty Representative

Dennis Reynolds, 2031 Old Salts Road, Somerset, Kentucky 42503 – 606-423-2125 Pulaski County High School Parent Representative

Mike Rogers – 501 University Drive, Somerset, Kentucky 42503 – 606-679-1123 Pulaski County Schools Title IX Coordinator

Gilbert Wilson, 511 E. University Drive, Somerset, Kentucky 42503 – 606-679-1574 Pulaski County High School Faculty Representative

Jim Wilson, 135 Deerfield Lane, Somerset, Kentucky 42501 – 606-678-5865 Pulaski County School Board Member

Tyler Wilson – 6015 W. Highway 70, Science Hill, Kentucky 42553 – 606-379-5252 Pulaski County High School Male Student Athlete Representative

Scheduled a minimum of three meetings during the 2001-2002 school year on the following dates:

- 1. Wednesday, September 12, 2001
- 2. Wednesday, April 4, 2002
- 3. Wednesday, April 10, 2002

	i County School Title I	le IX coordinator for the sch X Coordinator, 510 E. Uni -1123	
Name	Title	Address	Phone
School personnel are reflected in the Corrective	e continuing to make per Action Plan.	iodic reviews of the boys an	nd girls athletics program
		ve referenced school mainta the self-assessment audit, al	ains a complete permanent ll corrective action plans, and
Larry Chaney Larry Chaney Principal's Signature / M Alon Tim Eaton Superintendent Signature		20 Phillip Wilson rd Chairpersons' Signature	
•		tain duplicate in Title IX school folds	

KHSAA Form T1 Rev. 07/01

2001-2002 ACCOMMODATION OF INTERESTS AND ABILITIES SUMMARY PROGRAM CHART 1

Participation Opportunities Test One

		(Column 1)	(Column 2)	(Column 3)	(Column 4)
	Program	Enrollment	Percentage of Total Enrollment	Number of Interscholastic Participants (double and triple count)	Percentage of Total Participation
Row 1	GIRLS	491	50.31%	224	42%
Row 2	BOYS	485	49.69%	310	58%
Row 3	Totals	976	100%	534	100%

Instructions:

*Number of 8th grade students & below used in Column 4 calculations if applicable: 49 Players

- 1) Determine the total number of girls enrolled, (place in Row 1, Column 1). Determine the total number of boys enrolled, (place in Row 2, Column 1).
- 2) Add the total number of girls and boys enrolled to determine total enrollment, (place in Row 3, Column 1).
- Calculate the percentage of total enrollment that is female. (Divide Row 1, Column 1 by row 3, Column 1 and place in Row 1, Column 2.) Calculate the percentage of total enrollment that is male. (Divide Row 2, Column 1 by Row 3, Column 1 and place in Row 2, Column 2.) Note: Row 1, Column 2 plus Row 2, Column 2 should total 100%.
- Ask the head coaches to review the most updated eligibility or squad lists for their teams. Ask coaches to confirm the names of those individuals who are on the team as of the first **date of competition**, and cross out the names of those who were cut from the team or quit the team prior to the first competitive event. Determine the total number of interscholastic athletics participants that are girls, (and place in Row 1, Column 3). In order to determine the total number of athletics participants, an individual should be counted each time he or she participates on a team. For example, if Jane Doe competes on the varsity volleyball team, the junior varsity volleyball team, the junior varsity basketball team, and the varsity softball team, she should be counted as four participants (**do not include club or intramural sports participants, cheerleaders, dance teams, or pom sqads**). Calculate the same way for boys and girls. * In addition, should 8th grade students and below play on a Freshman, Junior Varsity, or Varsity team, they should also be counted for each team and sport on which they participate. If applicable, please asterisk the above notation as to how many 8th grade students & below are included. Using the same procedure, determine the total number of interscholastic athletic participants that are boys, (and place in Row 2, Column 3). Add Row 1, Column 3 plus Row 2, Column 3 to get total participants and place in Row 3, Column 3.
- Calculate the percentage of female participation. (Row 1, Column 3 divided by Row 3, Column 3 and place in Row 1, Column 4.)
 Calculate the percentage of male participation. (Row 2, Column 3 divided by Row 3, Column 3 and place in Row 2, Column 4.) Note: Row 1, Column 4 plus Row 2, Column 4 should total 100%.

Note: While being within three percent is <u>not</u> a formal compliance standard; if the percent listed in Row 1, Column 4 is within 3% of Row 1, Column 2, then it provides a good target within which compliance is likely.

Principal's Signature: Larry Change Date: 4/14/02

2001-2002 ACCOMMODATION OF INTERESTS AND ABILITIES SUMMARY PROGRAM CHART 2

KHSAA Form T2 Rev. 07/01

Participation Opportunities Test Two

			Column 1	Column 2	Column 3	Column 4	Column 5
Program			Number of Teams Currently Offered	Number of Participants	Number of Teams Added in Last Five Years	Number of Participants Added in Last Five Years	Percent of Total Participation By Sex Added in Last 5 Years
GIRLS	Row 1	varsity:	9	139	3	49	35%
	Row 2	j.v.:	5	70	2	27	39%
	Row 3	frosh:	1	15	0	0	0%
	Row 4	total:	15	224	5	76	34%
BOYS	Row 5	varsity:	9	171	1	3	2%
	Row 6	j.v.:	5	101	0	0	0%
	Row 7	frosh:	2	38	0	0	0%
	Row 8	total:	16	310	1	3	1%

- 1) List the number of interscholastic teams offered for girls and boys at each competitive level (for example, varsity, junior varsity, and freshman levels). Total each of the entries in Column 1 into Row 4, Column 1 and Row 8, Column 1.
- 2) List the number of interscholastic teams that have been added in the last five years at each competitive level. Total each of the entries in Column 3 into Row 4, Column 3 and Row 8, Column 3.
- 3) List the number of participants that are currently on each level of the teams that were added in the last five years. Total each of the entries in Column 2 into Row 4, Column 2 for girls and Row 8, Column 2 for boys. If a team was added previously but no longer exists, there are no current participants to be added for that team.
- 4) List the number of participants added in the last 5 years. Total each of the entries made in Column 4 into Row 4, Column 4 for girls and Row 8, Column 4 for boys.
- 5) Calculate the percentage of participants that have been added in the last five years (Column 4 divided by Column 2 on each line). For example, if girls' varsity soccer (22 participants), junior varsity soccer (18 participants), junior varsity golf (8 participants), and freshman softball (15 participants) have been added in the last five years, then 63 participation opportunities have been added for girls. If the total number of female participants in the program is 96 (taken from Form T-1, Row 1, Column 3), then 65.6% of the current opportunities (63 of 96) have been added in the last five years. Perform similar calculations for male participants.

Note: If the percentage of current participants added in the last five years is 25% or greater, compliance with test two may be possible. If less than 25%, then compliance with test three should be analyzed. <u>CAUTION</u>: 25% is <u>not</u> a formal compliance standard.

Principal's Signature: Larry Chang Date: 4/14/62

2001-2002 ACCOMMODATION OF INTERESTS AND ABILITIES SUMMARY PROGRAM CHART 3

Participation Opportunities Test Three

For any question answered "YES" identify the respective sport(s).

		GIRLS (Yes / No)	BOYS (Yes / No)
1.	Is there an intramural team offered in a sport not now available in the interscholastic athletics program? (YES or NO)	NO	NO
2.	For a sport <u>not</u> currently offered, is there sufficient interest to form a viable interscholastic team based on participation on an intramural team or community recreation teams? (YES or NO)	NO	NO
3.	For a sport <u>not</u> currently offered, is there sufficient interest to form a viable interscholastic team with the interscholastic survey.	NO	NO
4.	For a sport currently offered, is there interest to form a viable team for a junior varsity, freshman, or other intramural level that is not currently offered? (YES or NO)	NO	NO
5.	If you answered YES to question (1), (2), (3) or (4), are there enough high schools in your geographic area offering the sport (at the appropriate level) to allow for the development of a reasonable schedule of competition. (YES or NO)	NO	NO

Principal's Signature:	Larry	Chancy	Date: _	4/14/02	

2001-2002 ACCOMMODATION OF INTERESTS AND ABILITIES SUMMARY PROGRAM CHART 4

Levels of Competition Test One

		(Column 1)	(Column 2)
	Team Levels	GIRLS	BOYS
Row 1	Total Number of Athletics Participants in All Levels	224	310
Row 2	Number of Varsity Teams Offered	9	9
Row 3	Number of Participants on all Varsity Teams	139	171
Row 4	Percentage of Total Varsity Participants By Sex	62%	55%
Row 5	Number of Junior Varsity Teams Offered	5	5
Row 6	Number of Participants on all Junior Varsity Teams	70	101
Row 7	Percentage of Total Junior Varsity Participants By Sex	31%	33%
Row 8	Number of Freshman Teams Offered	1	2
Row 9	Numbers of Participants on all Freshman Teams	15	38
Row 10	Percentage of Total Freshman Participants By Sex	7%	12%

- 1) Copy the number entered on Form T1, Row 1, Column 3 and place on Row 1, column 1 of this form.
- 2) Copy the number entered on Form T1, Row 2, Column 3 and place on Row 1, column 2 of this form.
- 3) List the number of teams at the varsity, junior varsity, and freshman levels for boys and girls (Rows #2,5,8) and place in the proper boxes in columns 1 and 2.
- 4) List the number of teams at the varsity, junior varsity, and freshman levels for boys and girls (Rows #3,6,9) and place in the proper boxes in columns 1 and 2.
- 5) Calculate the percentage of female and male participants at each level. (Rows #4,7,10)
 - Divide Row 3, Column 1 by Row 1, Column 1, and place the percentage in Row 4, Column 1.
 - Divide Row 3, Column 2 by Row 1, Column 2, and place the percentage in Row 4, Column 2.
 - Divide Row 6, Column 1 by Row 1, Column 1, and place the percentage in Row 7, Column 1.
 - Divide Row 6, Column 2 by Row 1, Column 2, and place the percentage in Row 7, Column 2.
 - Divide Row 9, Column 1 by Row 1, Column 1, and place the percentage in Row 10, Column 1.
 - Divide Row 9, Column 2 by Row 1, Column 2, and place the percentage in Row 10, Column 2.

Principal's Signature: Larry Charry Date: 4/14/02

Copyright 1999, Good Sports, Inc., Title IX and Gender Equity Specialists. All rights reserved.

KHSAA Forn T35 REV. 07/01

2001-2002

BUDGETED AND ACTUAL EXPENDITURES - PROGRAM COMPARISON CHART

TO INCLUDE BOOSTER CLUB FUNDING

	equipm supl	equipment and supplics	travel	vel	awards	ırds	coaches' salaries (to include supplemental and extended employment)	ularies ude al and ed	facilities improvements	ities ements	publications (ii sport-specific)	publications (if sport-specific)
	B	国	В	Ŧ	В	Ð	В	E	В	E	В	E
G basketball	\$3000.00	\$5327.50	None	\$3776.62	\$300.00	\$1750.00	\$12000.00	None	See next		None	\$1500.00
B basketball	\$3000.00	\$5406.79	None	\$2977.16	\$300.00	\$2050.00	\$12000.00	None	See next		None	\$3000.00
G softball	\$1500.00	\$2984.71	None	8987.53	\$200.00	\$367.57	\$4500.00	None	See next		None	\$75.00
B baseball	\$1500.00	\$4378.30	None	\$1467.53	\$200.00	\$409.51	\$4500.00	None	See next		None	875.00
G cross country	\$1000.00	\$1514.20	None	\$1514.20	\$200.00	\$828.60	\$2250.00	None	None	None	None	850.00
B cross country	\$1000.00	\$1471.50	None	8447.60	\$200.00	\$828.60	\$2250.00	None	None	None	None	\$50.00
G golf	\$500.00	\$1167.74	None	\$95.27	\$100.00	\$500.67	\$1000.00	None	None	None	None	\$50.00
B golf	\$500.00	\$722.65	None	\$279.62	\$100.00	\$100.00	\$1000.00	None	None	None	None	\$50.00
G soccer	\$1000.00	\$2412.63	None	8765.77	\$200.00	\$638.65	\$3500.00	None	See next		None	\$50.00
B soccer	\$1000.00	\$1842.26	None	\$1174.11	\$200.00	\$916.75	\$3500.00	None	See next		None	850.00
G swimming	\$500.00	\$300.00	None	\$42.53	None	None	\$750.00	None	None	None	None	None
B swimming	\$500.00	875.00	None	\$42.53	None	None	\$750.00	None	None	None	None	None

"B" is for budgeted dollar amounts and "E" is for actual dollar expenditures. Expenditures should include items provided by third parties such as Booster Clubs.

Principal's Signature:

Date: 4/14/02

Copyright 1999, Good Sports, Inc., Title IX and Gender Equity Specialists. All rights reserved.

KHSAA Form T36 REV. 07/01

2001-2002 BUDGETED AND ACTUAL EXPENDITURES - PROGRAM COMPARISON CHART 2 TO INCLUDE BOOSTER CLUB FUNDING

Teams	equipment and supplies	int and	1	travel	ам	awards	coaches' salaries (to include supplemental and extended employment)	salaries lude ıtal and led nent)	faci	facilities improvements	public sport-	publications (if sport-specific)
	В	Ē	æ	펀	В	H	æ	E	В	E	В	된
G track	\$1000.00	\$1570.20	None	8747.57	8200.00	\$693.80	\$3000.00	None	None	None	None	\$75.00
B track	\$1000.00	\$1520.59	None	\$747.57	\$200.00	\$693.80	\$3000.00	None	None	None	None	\$75.00
G tennis	\$500.00	\$427.50	None	\$427.59	\$100.00	\$100.00	\$1000.00	None	None	None	None	\$75.00
B tennis	\$500.00	8357.67	None	\$427.59	\$100.00	\$115.00	\$1000.00	None	None	None	None	\$75.00
G volleyball	\$1000.00	\$2512.87	None	81001.90	\$100.00	\$501.73	\$3000.00	None	None	None	None	\$50.00
B wrestling	None	None	None	None	None	None	None	None	None	None	None	None
G (list sport)												
B (football)	\$5000.00	\$9108.70	None	\$2016.16	\$400.00	\$1057.25	\$16000.00	None	None	None	None	\$1075.00
G (list sport)												
B (list sport)												

"B" is for budgeted dollar amounts and "E" is for actual dollar expenditures. Expenditures should include items provided by third parties such as Booster Clubs.

Sar	
Principal's Signature:	

Date: 4/11

Copyright 1999, Good Sports, Inc., Title IX and Gender Equity Specialists. All rights reserved.

2001-2002 KHSAA TITLE IX ATHLETICS AUDIT

KHSAA Form T41 Rev. 07/01

Checklist - Overall Interscholastic Athletics Program

Areas of Compliance	1		O ation by checking
BENEFITS	GIRLS' PROGRAM	BOYS' PROGRAM	NEITHER PROGRAM
Equipment and Supplies			Both Equal
Scheduling of Games and Practice Time			Both Equal
Travel and Per Diem Allowances			Both Equal
Coaching			Both Equal
Locker Rooms, Practice and Competitive Facilities	·	Boys Better * See Next	
Medical and Training Facilities and Services			Both Equal
Publicity		Boys Better *	
Support Services			
Athletic Scholarships			
Tutoring		1,1	
Housing and Dining Facilities and Services			
Recruitment of Student Athletes			

Principal's Signature:	Lany	Chanen	Date:	4/14	102	
•				, ,		



2001-2002 INTERSCHOLASTIC ATHLETICS SURVEY

Summary Of Student Responses

School Name: Pulaski County High School

Number of Surveys

Total Returned

School Enrollment: 976
Date: April 4, 2002

Completed By: Gordon Bocock, Athletic Director

Instructions:

950

920

- 1. Summarize the Student Athletics Interest Surveys Form T-61 by listing the total number of responses on the line next to each sport.
- 2. Under the Other Category please provide a listing of the sports as well as the number of students who are interested in participating.
- 3. Please sign and date the Summary Form (T-63) and mail the <u>Summary Form only</u> to the KHSAA by April 15, 2002. Do not mail the student surveys (Form T-61). However, these Forms should be maintained in your files in the event they are requested subsequently.

Gra	des Surveyed (8, 9, 10 and 11)
How Was 7	The Survey Administered? FIRST BLOCK CLASS
Fall Sports (Li	st Total Number of Participation Responses)
<u>-</u>	Cross Country (Girls) 21
	Cross Country (Boys) 17
_	Field Hockey (Girls) 7
	Football (Boys) 201
_	Golf (Girls) 19
_	Golf (Boys) 27
_	Soccer (Girls) 81
	Soccer (Boys) 72
_	Volleyball (Girls) 89
_	Volleyball (Boys) 27
Winter Sport (List Total Number of Participation Responses) Basketball (Girls) 51
_	Basketball (Boys) 101
	Gymnastics (Girls) 27
_	Indoor Track (Girls) 45
_	Indoor Track (Boys) 51
	Swimming & Diving (G rls) 66
_	Swimming & Diving (Boys) 39
	Wrestling (Boys) 47

Baseball (Boys) Fast Pitch Softb Slow Pitch Soft Tennis (Girls) Tennis (Boys) Track (Girls) 4 Track (Boys) 5	pall (Girls) 61 ball (Girls) 16 48 31
Other Sports (From Student Survey	T-61 Question 10)
Name of Sport	Number of Students Interested In Participating
Number of Students who participate (From Student Survey T-61 Questio	<u>-</u>
	Number IIGH SCHOOL DOES NOT OFFER IN ANY OF THE SPORTING ADVENTURES.
INTRAMORAL SPORTS	EN ANT OF THE STORTING ADVENTURES.
List Intramural Sports students are in (From Student Survey T-61 Question	
-	
(From Student Survey T-61 Question	n 6)

Spo		Number
Paggang fo	r not norticinatina in in	torsahalastia athlatias
	r not participating in invey Question 8)	terschorastic atmetics.
	Response	Number
	I don't have The practice	schedules and game times are inconvenient
tudent Su	It's too expe	ike isn't offered ensive articipate in club or intramural sports
tudent Su	It's too expe	ike isn't offered ensive articipate in club or intramural sports
tudent Su	It's too expe	ike isn't offered ensive articipate in club or intramural sports
Student Su	It's too expe	ike isn't offered ensive articipate in club or intramural sports
Student Su	It's too expe	ike isn't offered ensive articipate in club or intramural sports

Participation in Non-School Sports Activities

Summary Page No. 3

KENTUCKY HIGH SCHOOL ATHLETIC ASSOCIATON AND PULASKI COUNTY HIGH SCHOOL

KHSAA & PCHS

ATHLETIC DEPARTMENT STUDENT INTEREST SURVEY

Name	Grade
Address	Gender
	Phone
ATHLETICS AT PULAS	KI COUNTY HIGH SCHOOL
Are you currently participating in ath	letics at Pulaski County High School?
Yes	No
If the answer is yes, please list the s	ports(s) that you are participating in
Fall:	
Winter:	14.5 p 1 1 1 1 1 1 1
Spring:	
If the answer is no, is there a particul	lar reason you are not participating?
A. My favorite sport is not o	offered at Pulaski County.
List your favorite sport	
	t in athletics
B. I simply have no interest	i in aimetics.

As a student at Pulaski County High School we want very much to offer all of you the opportunity to participate and/or be involved with the wonderful world of athletics. In order for us to keep up to date with the current student interests we need to know what your particular interests are. Please take a few serious moments and complete the rest of this survey so that we can make every effort to offer the athletic programs that our student's desire.

The Kentucky High School Athletic Association has divided each school year into three distinct sports season (Fall, Winter and Spring). During each of the seasons a particular number of sports are offered with a State Championship offered in each of the sports in that particular season. At this time look at the sports offered during each season and place a 1 beside the sport you would like best to participate in. DO NOT PICK MORE THAN 1 FOR A SEASON (it is very hard to participate in 2 sports during a particular season. It is nearly impossible to participate in more than 2 in a particular season. If you do not like any of the sports offered in a particular season simply put a 1 in the Not Interested Blank.

Cheerleading	MS OF KHSAA AND/OR PCHS Football
Cross-County	Golf
Dance Team	Soccer
Field Hockey	Volleybail
	ted in any of the Fall Sports
there a sport you would like to see	added to the fall sports program?
WINTER SPORTS PROGR	AMS OF KHSAA AND/OR PCHS
Basketball	Swimming & Diving
Cheerleading	Track & Field (Indoor)
Dance Team	Wrestling
Gymnastics	_ .
Not intereste	ed in any of the Winter Sports
there a sport you would like to see	added to the winter sports program?
Baseball	IS OF THE KHSAA AND/OR PCHS Tennis Track & Field
Softball	I rack & Fleid
Not intereste	ed in any of the Spring Sports
there a sport you would like to see	e added to the spring sports programs?
STUDENT ASSISTA	nts in PCHs Athletics
ut you may desire to be a manager, ou want to learn about the video an	nd/or ability to participate as an athlete statistician or student trainer. Some of d computer aspects of athletics. If you
	cal part of the athletic program but wou stant, please indicate the sports you
port(s) interested in	
Position: Manager S	tatistician Video Computer

. . .

(If answer is yes, please list the acti	-
	erscholastic athletics during any of the 3 ounty High School? Yes NO
(If the answer is no, please check of	f the reason(s) you are not participating
I prefer other activities suc	ch as band, chorus, etc.
The practice schedules and	azme times are inconvenient
The sporting activities I like	-
Athletics are too expensive	
-	e in sporting activities outside school.
I have a job.	
Other (please describe)	
Do you have suggestions to improve	lease use the back of this page) the PCHS Athletic Program?
Do you have any suggestions to enco	ourage participation by the student body?
Bo you have suggestions to improve	the school spirit at PCHS?
Please list OTHER SPORTS you are in sports season that you think the KHS	nterested in participating in and the SAA and/or PCHS should offer the sport.
	•
Sport 1	Season
1.	
2.	

KENTUCKY HIGH SCHOOL ATHLETIC ASSOCIATION AND PULASKI COUNTY HIGH SCHOOL

KHSAA & PCHS

ATHLETIC DEPARTMENT SURVEY

	GRADE
	GENDER
NAME	BIRTHDATE
ADDRESS	HEIGHT WEIGHT
	HOME PHONE
PARENTS/GUARDIAN	
ATHLETICS AT	NORTHERN MIDDLE SCHOOL
Are you currently participating in	n athletics at Northern? Yes No
	rts you are participating in this year.
Are you currently particinating in	a athletics at DCHS? Vac. No.
Are you currently participating in	n athletics at PCHS? Yes No
	•
If the answer is no is there a par	ticular reason you are not participating?
If the answer is no is there a par	ticular reason you are not participating?

ATHLETICS AT PULASKI COUNTY HIGH SCHOOL

In the very near future you will be a student at Pulaski County High School and we would like to see all of you involved in the wonderful world of athletics. In order for us to be better prepared for your arrival at PCHS we need to know your particular interests. Please complete the rest of this survey so that we can make every effort to offer the athletic programs that our student's desire.

The Kentucky High School Athletic Association has divided each school year into three distinct sports seasons (Fall, Winter and Spring). During each of the seasons a particular number of sports are offered with a State Championship offered in each of the sports in that particular season. At this time look at the sports offered during each season and place a 1 beside the sport you would like best to participate in and a 2 beside your second choice for that season. DO NOT PICK MORE THAN 2 FOR A SEASON (it is very hard to participate in 2 sports during a particular season but impossible to do more than 2). If you do not like any of the sports offered in a particular season simply put a 1 in the Not Interested Blank.

KHSAA Form T60 Rev. 07/01

2001-2002 TITLE IX

CORRECTIVE ACTION PLAN

To complete this form, indicate the intended area which needs corrective action, the suggested change and time table for implementation. You may copy this form as needed. Please attach corrective action plans along with audit forms and submit by April 15, 2002.

TIME TABLE FOR CORRECTIVE ACTION	with Complete by the start of the 2002 – 2003 school, however I feel that a target date of January 2003 is more than likely the opening dates for the renovation and the new field house. As however I feel that a target date of January 2003 is more than likely the opening dates for the renovation and the new field house. As he is that the start of the 2002 – 2003 school, however I feel that a target date of January 2003 is more than likely the opening dates for the renovation and the new field house. Boys Boys	starting in 2002 – 2003 the three major printing jobs will ports be handled by the same company. Part of the contract will be that gender equity must be considered with all publications. In publications. I for staball low stball lossy nuch be that gender equity must be considered with all publications.	
SUGGESTED CHANGE	As was mentioned in our original plan, we had major problems in this area with 4 dressing rooms for men an 1 for women. Last year we built new dressing rooms for the soccer and softball teams that brought us closer to compliance that we are striving for. As you can see by the diagrams I have enclosed the School Board has already started construction on Gym renovation that will provide dressing rooms for Boys and Girls Tennis, Boys and Girls Basketball, Girls Volleyball and other activities such as Dance Teams and Cheerleaders. In the same construction plan will be a field house that will house dressing rooms for Football and Boys and Girls Track and Cross-Country.	The office of the Athletic Director took over the task of printing sports schedules. All Fall sports and combined in the fall sports schedule, the same goes for winter and spring sports. In regard to game programs we only print for Football and Boys/Girls Basketball. The Football program and Girls Basketball were very low grade and of poor quality. The Boys Basketball team was a very classy program in living glossy color. A new printer was found with a much better rate that produced a big difference for the boys program this year.	T production and the control a
ITEM FOR CORRECTION	LOCKER ROOMS	Publicity	

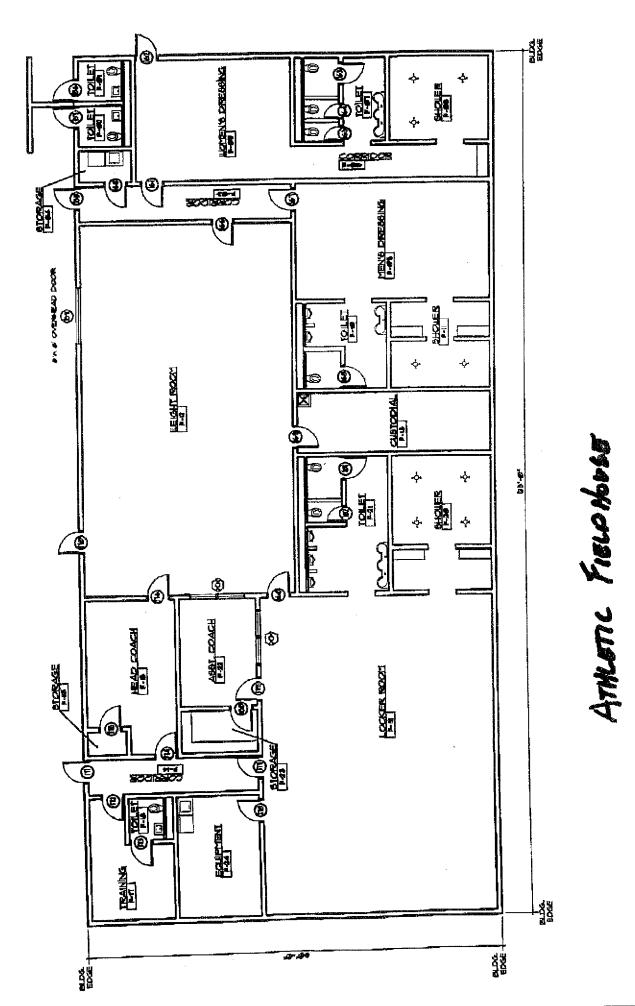
STUDENT SURVEYS	The only KHSAAA sports that Pulaski County	The only KHSAAA sports that Pulaski County In the sports of wrestling and gymnastics we offer a
	does not offer is Field Hockey, Gymnastics and	not offer is Field Hockey, Gymnastics and portion of these two sports, with the limited equipment
	Wrestling. Not enough student interest has been	Wrestling. Not enough student interest has been we have in each. The main purpose here is to let the
	generated for the sport of Field Hockey while the	generated for the sport of Field Hockey while the students know what the real sport of wrestling is as
	interest seems to be growing for Gymnastics compared to what they watch on television.	compared to what they watch on television.
	and Wrestling. At the present time in our	
	location of South Central Kentucky travel would	
	be a major problem for us in all three of the	
	sports that we do not offer.	

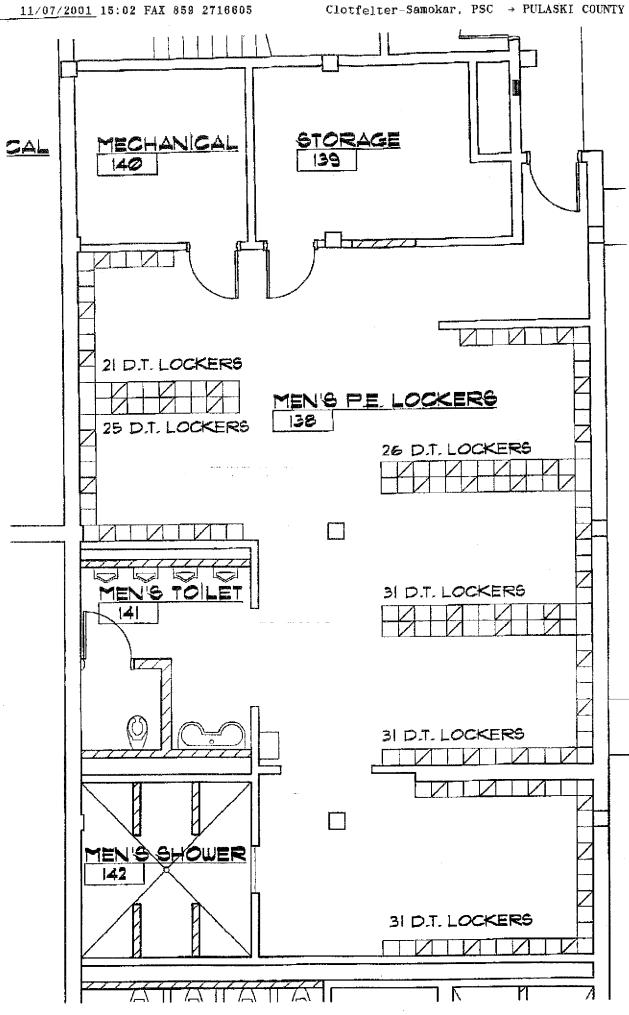
An explanation (status report) is needed for all areas identified previously as items for correction as well as all areas currently

identified as items for correction. This form shall be typed.

Principal's Signature:

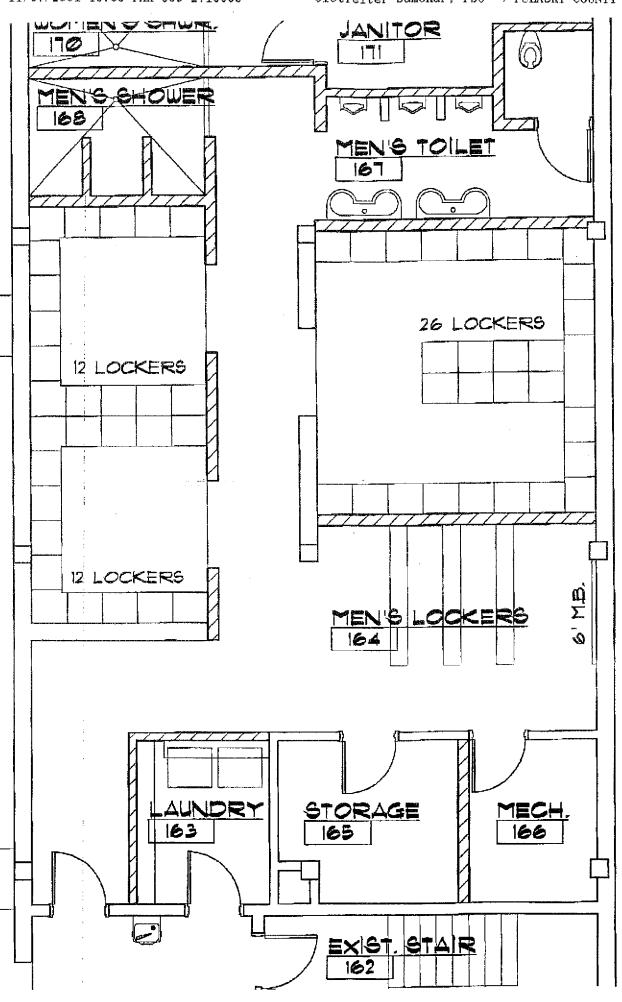
Date:

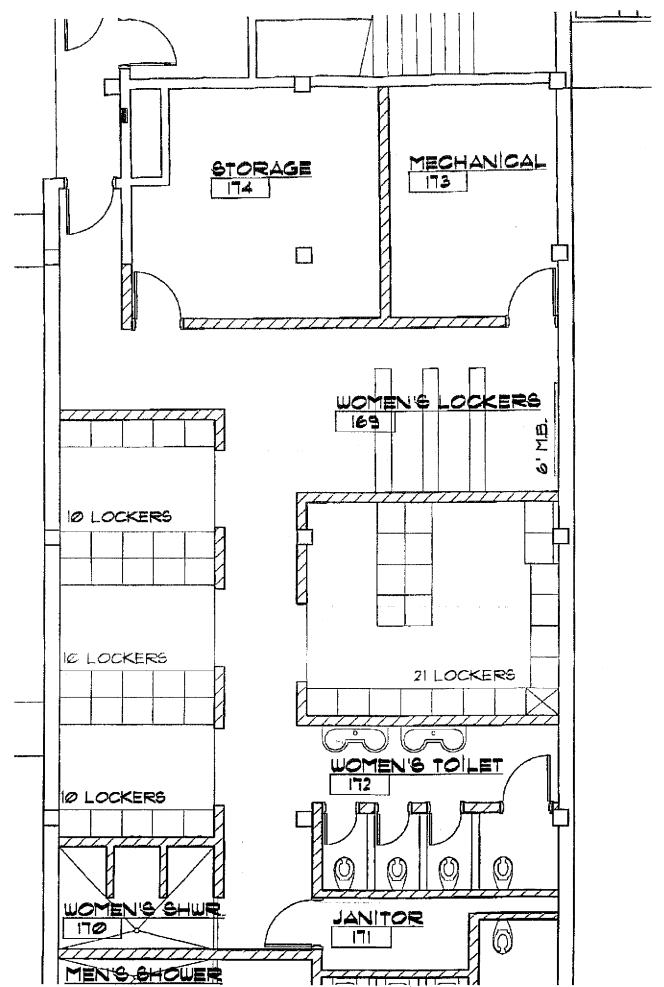




ENLARGED WOMEN'S P.E. LOCKBRS







ENLARGED WOMEN'S LOCKERS